Sky Factory IRIS w Classic EcoPlus Luminous SkyCeilings





IRIS w Classic EcoPlus Specifications

Back Illuminated Sky Image Ceiling

IRIS 24PS Power System

Input (Typ): 100-120V AC; 50 - 60 Hz; Auto-ranging

Output: 24V DC

Type Non-IC, Low Voltage Luminaire Power Supply Available sizes: IR-24PS-S-XX-X and IR-24PS-D-XX-X

Available types: LEADER-LN (only power system in an installation)

LEADER-LO (first in a series of linked power systems)

FOLLOWER-FIO (middle[s] in a series of linked power systems)

FOLLOWER-FI (last in a series of linked power systems)

Powder-coated aluminum enclosure w/ removeable front cover Provides 24DC Power to Iris Luminaires and PoE to Wall Controle

AC IN connector wire sizes: 8-24 AWG (0.2-10mm² solid; 0.2-6mm² flexible)

Power system fixture connector wire sizes: 12-24 AWG (0.2-2.5mm²)

DMX LINK connector wire sizes: 12-24 AWG (0.2-2.5mm²)

Junction box wiring access holes limited to 1/2" nominal trade size conduit

Maxium ambient temperature: 100°F (38°C)

In-line switch between AC source and power system required

Power system suitable for dry locations only. Multiple power systems may be required.

IRIS Power System Weights ¹ and Dimensions				
IR-24PS-S-XX-X	35 lbs/15.9kg	16 3/8" (41.6cm) wide x 20 9/16" (52.2cm) long x 7 1/4" (18.4cm) high		
IR-24PS-D-XX-X	40 lbs/18.2kg	16 3/8" (41.6cm) wide x 20 9/16" (52.2cm) long x 7 1/4" (18.4cm) high		
¹ Maximum weights and dimensions shown. Weight may vary per luminaire configuration.				

Maximum Watts (useable) per IRIS Power System				
Power System	Watts	Amps		
IR-24PS-S-XX-X	336W	8A max per output; 14A total		
IR-24PS-D-XX-X	672W	8A max per output; 28A total		

IRIS Touch Screen Wall Control

5" touch screen; 800x480 24bpp with on/off, dimming, and automated Sunrise-to-Sunset Biomimicry cycles
Single or Multi-room control with custom User Interface
Wall mounted w Universal Mounting Plate fits US 2.5" back box
35' (10.6m) Cat 6 cable provided. PoE from IR-24PS
Comes in Jet Black or Signal White

Circadian *illusion of nature*:

The sunrise-to-sunset color shift and daylight variability fluctuations generated by IRIS are the result of its proprietary, cross-functional LED modules:

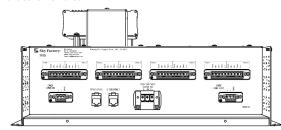
PRISM LED -- The Proprietary *index* for Spectrum Modulation (PRISM) function combines seven distinct wavelengths that realistically generate the sky's natural color and light intensity changes from sunrise to sunset.

DIAL LED -- The Daylight *intensity* Algorithm (DiAL) modulates daytime light intensity by mimicking the subtle and organic fluctuations of clouds moving across the sky.

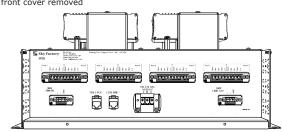
Both the PRISM and DiAL LED modules are custom-tailored in accordance with the cloud patterns and spatial properties of each Open Sky Composition by trained Sky Factory artists.

The IRIS 24PS Power System utilizes proprietary software and state-of-the-art hardware to drive Sky Factory's family of custom tailored Luminous SkyCeilings.

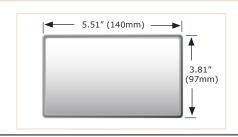
IR-24PS-S-XX-X Single Power System* with front cover removed



IR-24PS-D-XX-X
Dual Power System*
with front cover removed



*Port configuration varies per model and installation demands





Sky Factory IRIS w Classic EcoPlus Luminous SkyCeilings





IRIS w Classic EcoPlus Luminaires

1 Lighting (IRIS LED back-lit luminaire):

Circadian *illusion of nature* featuring location-specific, sunrise-to-sunset biomimicry and light intensity algorithms. For details, see page 1

Type IC, inherently protected

Strict LED binning standards assure consistent & high quality illumination

 $\label{polychromatic} \mbox{\sc LED lamps positioned to match the composition of SkyTile image selection}$

State of the art back lit technologies provide uniform illumination

for the Luminous SkyTile graphic

Housed in a white powder-coated (non-ferrous) aluminum frame

Moisture and chemical resistant

Pre-wired junction box with a 5 port connector

2 Luminous SkyTile (lens):

Acrylic, Acrylite, or polycarbonate substrate

Durable and easy to clean non-glare matte finish

High resolution reproduction from proprietary digital image file

specifically designed for sunrise-to-sunset biomimicry

Content selection and customization of Images a distinguishing feature of our products See our image library on our website and/or speak with a Sky Factory SkyDesigner Color-calibrated for daylight quality light source

Fade resistant pigmented inks containing UV inhibitors

3 Classic Elevator (frame):

Moisture resistant, light weight aluminum 1.25" (3.2cm) vertical profile

Quick and easy installation

Powder coated, white matte finish to match standard grid

Compatible with standard 15/16" grid systems

Precision machined corners, seamless architectural appearance

Model	Amps ¹ @ 24	Power ¹	Weight	Drop Ceiling Application
IR-33-CLA Series	3.91	93.84		
IR-33-CLA			31.2 lbs	3' x 3'on center, 15/16" grid system
IR-33-CLA-M			13.9 kg	90cm x 90cm on center, 25mm grid system
IR-33-CLA-G			14.4 kg	93.75cm x 93.75cm on center, 25mm grid system
				Hard Ceiling Application

¹Maximum potential power output shown. Programmed power output typically 30% less. IRXX Series luminaires fit in a variety of hard ceiling applications. Contact Sky Factory for specific finished opening dimensions

Ceiling Clearance Dimensions:

Minimum space required above ceiling grid: 8.25'' (21cm) – 12'' (30.5cm) depending on extent of fixture pre-assembly before installation in grid, and access to adjacent grid sections

Installation:

Elevators, tiles and luminaires easily installed into standard $15/16^{\prime\prime}$ grid system provided.

Configurations:

For sample configurations, go to skyfactory.com

Intended Use:

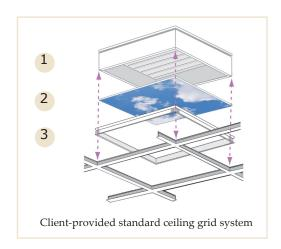
Photographic art luminaires are used for aesthetic purposes and are not suitable for room illumination or other purposes.

To explore specific combinations of IRIS Power Systems and Sky Factory luminaires, contact a Sky Factory SkyDesigner at 866.759.3228 or visit www.skyfactory.com

Sky Factory[™] 641.472.1747

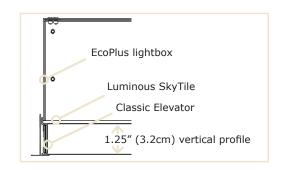
IRIS w Classic EcoPlus

EP-33-CLA, EP-33-CLA-M, EP33-CLA-G Ceiling Grid Mount Back Illuminated Sky Image Ceiling



Key Attributes:

15/16" (24mm) ceiling grid mount Low profile – 8.25" (21cm) high 6500 Kelvin – cool daylight Non-ferrous, RF-free construction



UL and CSA Listed:

IRIS Classic EcoPlus Series UL/CSA Listed by UL, LLC

US Patent Information:

Our products, systems, and methods may be protected by one or more of the following US Patents: Pat. 9,164,011, Pat. 8,851,700, Pat. 7,959,316, and Pat. 7,481,550, as well as other patents pending.